Technical services order forms

TECHNICAL MANAGER:

HOW TO FILL THE FORMS?

This document contains several Forms, each Form allows to order specific services.

For your convenience there is an Index on the next page.

For participants with an unequipped area, independently or through a third party stand builder building their stand, the last page of this document, FORM T, is mandatory for submitting, in addition to forms with services.

FORM T is a summary table of ordered services via forms. An invoice is issued based on this document.

For participants with the Standard Shell scheme Plus and Standard Premium, the last two pages of this document are mandatory for submitting, in addition to the forms with services: FORM T and a fascia inscription with a sketch of the stand, which must be signed.

FORM T is a summary table of ordered services via forms. An invoice is issued based on this document.

A sketch of the stand and a fascia inscription – a sketch of the stand is drawn by the participant by hand to better understand the desired arrangement of furniture and other elements on your stand. The desired text of the fascia inscription, the color of the inscription and the color of the carpet on the stand are also indicated here.

INDEX

Form Name	Page
Standard Shell scheme Plus	23
Premium Shell Scheme Verona	24
Premium Shell Scheme Ferrara	25
Premium Shell Scheme Ravenna	26
Premium Shell Scheme Kremona	27
Premium Shell Scheme Ancona	28
Premium Shell Scheme Fabriano	29
Premium Shell Scheme Livorno	30
Custom build stands	31
Coffee breaks, cocktail receptions, lunch boxes	32
Form T1 – Temporary staff, cleaning, car parking passes	33
Form T2.1 - Electricity, water, and compressed air	34
Form T2.1 – Electricity, water, and compressed air (continue)	35
Form T2.2 – Internet, Wi-Fi, TV rental	36
Form T3 – Stand decorating, graphic works	37
Form T4.1 – Stand construction elements	38
Form T4.2 – Furniture and additional equipment	39 – 40
Form T4.3 – Electrical equipment and lighting devices	41
Photos of furniture and equipment	42
Fascia inscription and booth sketch	43
FORM T	44

Standard Shell Scheme PLUS

Send this form to ITE Group Technical Service Department:

NOT LATER THAN

○□

 \bowtie

3, bldg. 2, Verkhnyaya Krasnoselskaya, Moscow

Price, sqm EUR

Stand size

Total, EUR

STANDARD SHELL SCHEME PLUS





The sketches show a sample stand 12 sq.m. (linear and corner)

STANDARD SHELL SCHEME PLUS KIT*

Height of walls and overall construction - 2,5 m

Carpet (colour – to choose), colour of carpet by default - grey

Fascia panel (H=30 cm, laminated chipboard, colour: RED) with PVC plate (colour – white) with

fascia name from the open sides of the booth (colour of the fascia name - to choose)

Colour of the fascia name by default – grey, 071

Pylons at booth's corners (are the same colour as Fascia panel)

	sq.m.	<11	12-23	24-35	36-47	48-59
Table (80x80 cm) (code 310)	Pc.	1	1	2	3	4
Chair (code 300)	Pc.	1	2	4	6	8
Waste basket	Pc.	1	1	2	3	4

^{*} Standard package includes electrical connection 2kW, 1 spotlight (code 510) per every full 4 sq.m and 1 plug socket (code 505a).

Please order power's increasing via Form T2.1, if necessary.

Additional furniture, stand equipment, plug sockets, and lights can be ordered from Forms T4.1-T4.3.

Premium Shell Scheme VERONA

Send this form to ITE Group Technical Service Department:

NOT LATER THAN

○□

7

⊠3, bldg. 2, Verkhnyaya Krasnoselskaya, Moscow

	Price, sqm EUR	Stand size	Total, EUR
PREMIUM SHELL SCHEME VERONA	223		
UPGRADING FROM STANDARD PLUS TO VERONA			





The sketches show a sample stand 12 sq.m. (linear and corner)

PREMIUM SHELL SCHEME VERONA KIT*

Height of front construction 3.5 m (MERO R8+ or MAXIMA), Height of walls 2.5 m. (MERO R8 or OCTANORM)

Carpet (colour – to choose), Colour of a carpet by default – grey

Fascia panel 1.0 m. height on open sides of stand

(colour of the fascia name – to choose) (by default – grey)

	sq.m.	12	13-17	18-24	25-48	49-60
Round table D 80 cm (Code 314)	Pc.	1	1	2	2	3
Conference chair (Code 303)	Pc.	3	4	6	8	12
Bar counter (Code 318)	Pc.	1	1	1	2	2
Waste basket	Pc.	1	1	1	2	2
Plug socket, 1kW *	Pc.	1	1	1	2	2
Halogen Light 120 W (long arm) *	Pc.	3	5	6	7	8

^{*} Package includes electrical connection 2 kW. Please order power's increasing via Form T2.1, if necessary. Additional furniture and stand equipment can be ordered from Forms T4.1-T4.3.

Premium Shell Scheme FERRARA

Send this form to ITE Group Technical Service Department:

NOT LATER THAN

 \odot

3, bldg. 2, Verkhnyaya Krasnoselskaya, Moscow

	Price, sqm EUR	Stand size	Total, EUR
PREMIUM SHELL SCHEME FERRARA	242		
UPGRADING FROM STANDARD PLUS TO FERRARA			





The sketches show a sample stand 12 sq.m. (linear and corner)

PREMIUM SHELL SCHEME FERRARA KIT*

Height of front construction 3.5 m (MERO R8+ or MAXIMA), Height of walls 2.5 m. (MERO R8+ or MAXIMA)

), Colour of a carpet by default - grey Carpet (colour – to choose

Colour banners of net fabric, (colour – to choose) with company name in white on open sides of the stand

	sq.m.	12	13-17	18-24	25-48	49-60
Round table D 80 cm. (code 314)	Pc.	1	1	2	2	3
Conference chair (code 303)	Pc.	3	4	6	8	12
Bar counter (Code 318) with ORACAL film (colour – to choose)	Pc.	1	1	1	2	2
Waste basket	Pc.	1	1	1	2	2
Plug socket, 1kW *	Pc.	1	1	1	2	2
Halogen Light 120 W (long arm) *	Pc.	3	5	6	7	8

^{*} Package includes electrical connection 2 kW. Please order power's increasing via Form T2.1, if necessary. Additional furniture and stand equipment can be ordered from Forms T4.1-T4.3.

Premium Shell Scheme RAVENNA

Send this form to ITE Group Technical Service Department:

NOT LATER THAN

 \odot

3, bldg. 2, Verkhnyaya Krasnoselskaya, Moscow

	Price, sqm EUR	Stand size	Total, EUR
PREMIUM SHELL SCHEME RAVENNA	223		
UPGRADING FROM STANDARD PLUS TO RAVENNA			





The sketches show a sample stand 12 sq.m. (linear and corner)

PREMIUM SHELL SCHEME RAVENNA KIT*

Height of front construction 3 m. (MERO R8+ or MAXIMA), Height of walls 2.5 m. (MERO R8 or OCTANORM)

Carpet (colour – to choose), Colour of a carpet by default – grey

Fascia panel 0.3 m height with fascia name on open sides of stand

Fascia panel 0.5 m height with colour logotype on open sides of stand (colour of the fascia panel – to choose)

	sq.m.	12	13-17	18-24	25-48	49-60
Round table D 80 cm (code 314)	Pc.	1	1	2	2	3
Conference chair (Code 303)	Pc.	3	4	6	8	12
Bar counter (Code 318)	Pc.	1	1	1	2	2
Waste basket	Pc.	1	1	1	2	2
Plug socket, 1 Kw *	Pc.	1	1	1	2	2
Halogen Light 120 W (long arm)*	Pc.	3	5	6	7	8

^{*} Package includes electrical connection 2 kW. Please order power's increasing via Form T2.1, if necessary. Additional furniture and stand equipment can be ordered from Forms T4.1-T4.3.

Premium Shell Scheme KREMONA

Send this form to ITE Group Technical Service Department:

NOT LATER THAN

 \odot

☑ 3, bldg. 2, Verkhnyaya Krasnoselskaya, Moscow

	Price, sqm EUR	Stand size	Total, EUR
PREMIUM SHELL SCHEME KREMONA	285		
UPGRADING FROM STANDARD PLUS TO KREMONA			





The sketches show a sample stand 12 sq.m. (linear and corner)

PREMIUM SHELL SCHEME KREMONA KIT*

Height of front construction 4 m., Height of the walls 2.5 m

Carpet (colour – to choose)

Colour of a carpet by default – grey

Fascia panel on all open sides of stand with dark wood effect and company name in white

	sq.m.	12	13-17	18-24	25-48	49-60
Round table D 80 cm. (code 314)	Pc.	1	1	2	2	3
Conference chair (code 303)	Pc.	3	4	6	8	12
Bar counter (Code 318)	Pc.	1	1	1	2	2
Waste basket	Pc.	1	1	1	2	2
Plug socket, 1kW *	Pc.	1	1	1	2	2
Halogen Light 120 W (long arm) *	Pc.	3	5	6	7	8

^{*} Package includes electrical connection 2 kW. Please order power's increasing via Form T2.1, if necessary. Additional furniture and stand equipment can be ordered from Forms T4.1-T4.3.

Premium Shell Scheme ANKONA

Send this form to ITE Group Technical Service Department:

NOT LATER THAN

○□

 \bowtie

3, bldg. 2, Verkhnyaya Krasnoselskaya, Moscow

	Price, sqm EUR	Stand size	Total, EUR
PREMIUM SHELL SCHEME ANKONA	251		
UPGRADING FROM STANDARD PLUS TO ANKONA			







Showcase rounded can be ordered on formT4.2

The sketches show a sample stand 12 sq.m. (linear and corner) Showcase rounded is not included in Ancona default package

PREMIUM SHELL SCHEME ANKONA KIT*

Height of front construction 3.5 m (MERO R8 or Octanorm), Height of walls 2.5 m. (MERO R8 or Octanorm)

Carpet (colour – to choose) Colour of a carpet by default – grey

Fascia panel on open sides of stand (colour of the fascia name – to choose), by default – grey, 071

Partly pasting of stand panels with the colour Oracal film (colour – to choose

Attention! Premium stands can be ordered at least 12 sq.m. Design shown above suits 12 sq.m (inline and corner position)

	sq.m.	12	13-17	18-24	25-48	49-60
Round table D 80 cm (Code 314)	Pc.	1	1	2	2	3
Conference chair (Code 303)	Pc.	3	4	6	8	12
Bar counter round	Pc.	1	1	1	2	2
Waste basket	Pc.	1	1	1	2	2
Plug socket, 1kW *	Pc.	1	1	1	2	2
Halogen Light 120 W (long arm) *	Pc.	3	5	6	7	8

Variant of pylons: with pasting the colour Oracal film (colour – to choose)

Variant of pylons: with luminescent light

^{*} Package includes electrical connection 2 kW. Please order power's increasing via Form T2.1, if necessary. Additional furniture and stand equipment can be ordered from Forms T4.1-T4.3.

Premium Shell Scheme FABRIANO

Send this form to ITE Group Technical Service Department:

NOT LATER THAN

○□

 \bowtie

3, bldg. 2, Verkhnyaya Krasnoselskaya, Moscow

	Price, sqm EUR	Stand size	Total, EUR
PREMIUM SHELL SCHEME FABRIANO	262		
UPGRADING FROM STANDARD PLUS TO FABRIANO			





The sketches show a sample stand 12 sq.m. (linear and corner)

PREMIUM SHELL SCHEME FABRIANO KIT*

Stand construction height H=5 m. (MERO R8+ or MAXIMA) with a colored banner net H=2.2 m. on the open sides of the stand The layout for the banner grid is provided by the participant. The requirements to the files, sizes and terms of submission should be clarified with the technical manager. In case of failure to provide the layout - the company name on a white background will be placed. Height of the walls 2.5 m

Plug-in fascia panel 0.34 m height with fascia name on open sides of stand

Carpet (colour – to choose

) Colour of a carpet by default - grey

Storage room 1x1m with folding door H=2,5m

	sq.m.	12	13-17	18-24	25-48	49-60
Bar counter (Code 318) with logo1000x1000 mm	Pc.	1	1	1	2	2
Table (to choose: round/ square (Code 310/314))	Pc.	1	1	2	2	3
Conference chair (Code 303)	Pc.	3	4	6	8	12
Bar stool (Code 306)	Pc.	1	1	1	2	2
Clothes rack, hanging	Pc.	1	1	1	1	1
Waste basket	Pc.	1	2	2	3	3
Plug socket, 1kW *	Pc.	1	2	3	4	5
Metallo-Halogen Projector 150 W *	Pc.	3	4	5	6	8

^{*} Package includes electrical connection 2 kW. Please order power's increasing via Form T2.1, if necessary. Additional furniture and stand equipment can be ordered from Forms T4.1-T4.3.

Premium Shell Scheme LIVORNO

Send this form to ITE Group Technical Service Department:

NOT LATER THAN

 \odot

☑ 3, bldg. 2, Verkhnyaya Krasnoselskaya, Moscow

	Price, sqm EUR	Stand size	Total, EUR
PREMIUM SHELL SCHEME LIVORNO	356		
UPGRADING FROM STANDARD PLUS TO LIVORNO			





The sketches show a sample stand 12 sq.m. (linear and corner)

PREMIUM SHELL SCHEME LIVORNO KIT*

Height of the stand H=3,6 m

Print and installation vinyl banner on the open walls on the perimeter of the booth. H-3.6m

) Colour of a carpet by default - grey Carpet (colour - to choose

Storage room 1x1m with hinged door H=3,6m

	sq.m.	12	13-17	18-24	25-48	49-60
Light-Box (illuminated column) 670* R-500mm, H-3.6m with milk plexi-glass surface including single colour logo 1000x400mm	Pc.	2	2	2	4	4
Bar counter round with colour logo 1000 x 1000 mm	Pc.	1	1	1	2	2
Table (to choose: round/ square (Code 310/314))	Pc.	1	1	2	2	3
Conference chair (Code 303)	Pc.	3	4	6	8	12
Bar stool (Code 306)	Pc.	1	1	1	2	2
Clothes rack, hanging	Pc.	1	1	1	1	1
Waste basket	Pc.	1	2	2	3	3
Plug socket, 1kW *	Pc.	1	2	3	4	5
Metallo-Halogen Light 150 W (long arm) *	Pc.	3	5	6	7	8

^{*} Package includes electrical connection 2 kW. Please order power's increasing via Form T2.1, if necessary. Additional furniture and stand equipment can be ordered from Forms T4.1-T4.3.

CUSTOM BUILD STANDS

Dear exhibitors,

Event Organizer - ITE GROUP - offers you a special service:

Custom build stand.

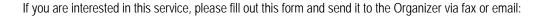
If you want your stand to fully reflect your corporate identity, using original and interesting design solutions to demonstrate your products and services as effectively as possible, we can help you.


Ordering a custom build stand will allow you to: save time, optimize your budget, and receive a full range of quality stand services from your personal manager.

The professionalism and experience of the Organiser will help you avoid complications associated with building a custom stand and quarantee a successful participation in the exhibition.

A whole range of additional services are included:

- Developing an original stand design
- Planning the stand in 3D
- Designing and approving the necessary documentation (strength calculation, electrical plan, fire safety acts, insulation resistance measurement acts, etc.)
- Selecting decorative elements, individual furniture and flower arrangements
- Controlling and supervising stand construction
- Ordering technical connections and services power, water, compressed air, daily cleaning and stand security etc
- Ordering of presentation equipment, plasma screens, video walls and LED screens







COFFEE BREAKS, COCKTAIL RECEPTIONS, LUNCH BOXES

Dear exhibitors,

Event Organizer - ITE GROUP - offers you a special service:

CATERING

A whole range of additional services are included:

- Developing a menu
- Calculating the optimal number of dishes and drinks
- Selecting serving and decorative elements of banquet and buffet tables
- Selection of personnel
- Controlling and supervising the banquet service

If you are interested in this service, please fill out this form and send it to the Organizer via email.



Send this Form to ITE GROUP:

T E Exhibitor:	Angelina Timofee Angelina.Timofee	eva +7 (909)994-2302 eva@ite.group 3, bldg. 2, Verkhnyaya Krasnoselskay	ya, Moscow
Contact pe			
Phone nur	mber:		
e-mail:			
Event:		pavilion, hall	
Catering to	ype:	delivery of lunch boxes cocktail reception	☐ coffee break
Catering d	late:		
Catering ti	me:		
Number of	f persons (per day):	prs	

T1: TEMPORARY STAFF, CLEANING AND CAR PARKING PASSES

Send this form to ITE Group Technical Service Department: **NOT LATER THAN** \odot 3, bldg. 2, Verkhnyaya Krasnoselskaya, Moscow Price, Total, Service OTY 1. TEMPORARY STAFF Total. 1.1 INTERPRETERS Price per 1 day QTY **EUR** Type 1 Interpreter Russian-European languages, per day 251 291 Interpreter Russian-Oriental languages, per day Type 2 Not all languages are available. Only consecutive translation available. Please contact your technical manager for more information before ordering an interpreter. In the event of a late cancellation (up to 3 weeks before the start of the exhibition), the company must pay a cancellation penalty of three times the daily cost of the service ordered. 1.2 STAND ATTENDANT, basic English knowledge, per day 291 Total, 1.3 SECURITY OTY Cost per 1 shift **EUR** 1.3.1 Security guard (10:00 – 18:00) 363 1.3.1 Security guard (10:00 - 18:00) 543 Large stands may require more than one security guard. During the set-up and dismantling of the exhibition, the pavilions may not close at 20:00. Order of security guard service during set-up / dismantling is possible 1 day before and if service is available.

2. DAILY STAND CLEANING (FLOOR COVERING ONLY)*	exhibition period	Sq.ms	FUR
2.1 Stand's floor covering cleaning, Vacuum, per sqm	17		
2.2 Stand's floor covering cleaning, Wet wiping, per sqm	17		
Discounts for cleaning: 100 sq.m. – 5%, 200 sq.m – 10%, 300 sq.m. – 15%, 400 sq.m. – 20%	% discount		Total amount (including discount)

ATTENTION! All cleaning works at the Exhibition Center is carried out exclusively by Crocus Expo, the exception is cleaning, wiping, and polishing of exhibits. Involvement of third-party companies for cleaning the space on the territory of the Exhibition Center is not allowed. Self-dependent works with the use of technical means for cleaning the space on the territory of the Exhibition Center is prohibited

3. CAR PARKING PASSES

3.1. Car Pass to VIP-parking for Exhibition period (08:00-20:00)	291	

The parking pass allows you to park your vehicle in the special area near to the pavilion entrance. The registration number of the car must be entered in the pass. Exchange of passes in case of car number change is not possible. The pass is valid from 8:00 to 20:00. Night parking is prohibited.

The parking pass does not allow access to the loading/unloading zones.

The parking pass is not valid for promotion and advertising campaigns and for promotion vehicles.

Passes are not valid for cargo trucks and minibuses.

Total for Form T1:

T2.1: ELECTRICITY, WATER AND COMPRESSED AIR

Send this form to ITE Group Technical Service Department:

NOT LATER THAN

○□

 \bowtie

3, bldg. 2, Verkhnyaya Krasnoselskaya, Moscow

Sanjica	Price,	OTV	Total,
Service	EUR	QH	EUR

1. ELECTRICITY

1.1 ELECTRICITY FOR SPACE ONLY SITES*

1.1.1 Electricity 5 kW	1 024	
1.1.2 Electricity 10 kW	1 488	
1.1.3 Electricity 20 kW	2 333	
1.1.4 Electricity 40 kW	3 616	

* Connection of electric supply to stands should be done by exhibitors themselves (or their stand builders) in observation of the Requirements for electrical and technical work and for those carrying it out.

Stands must be equipped with a fuse box, and a cable corresponding to the section load (at least 30 m. in length) must be supplied from the stand to the power source. Direct connection of exhibits to power sources in the pavilion

must be supplied from the stand to the power source. Direct connection of exhibits to power sources in the pavilion (machine tools, industrial items) is allowed if the requirements above are followed. In this case, power supply should be ordered for each exhibit separately.

- Power supply points in the halls are equipped with 16A, 32A, 63A and 125A type ABB electric sockets.
- Connecting exhibitors' electrical equipment to power supply point's takes place after the insulating resistance of the connected electric circuit has been measured.

A For fire safety reasons at the end of your day please turn off lights at your booth.

General builder at Crocus Expo exhibition Centre reserves the right to disconnect the main power supply to the booth from the mains of the exhibition complex in case, if the lighting has not been turned off by the participant.

1.2 ELECTRICITY FOR STANDARS SHELL SCHEME PLUS AND PREMIUM STANDS

1.2.1 Electricity 2 kW *		
1.2.2 Electricity 5 kW **	409	
1.2.3 Electricity 10 kW **	887	
1.2.4 Electricity 20 kW **	1 644	
1.2.5 Electricity 40 kW **	3 009	

^{* 2} kW power supply is included in the price of Standard and Premium stands. One socket (220V-1kW) ans two spotlights (code 510) are included in the Standard Shell Scheme (for Premium Shell Scheme see description). To make full use of the power supply, additional sockets, lights, etc. can be ordered with Form T4.3
** You order an increase in power supply from 2 kW up to 5, 10, 20 or 40 kW.

To make full use of the power supply - additional sockets, lights, etc. can be ordered with Form T4.3

ATTENTION!

When connecting a power consumer with a capacity above 10kW on an equipped stand, or setting up an internal power supply network, you must comply with the conditions for connecting an electricity supply for space only sites (see above).

The set-up of exhibition equipment and the connection of electrical equipment (except for exhibits) within the standard plus stand is an independent building and is subject to paid accreditation.

These requirements apply, among other things, to mobile stands with electric lighting equipment, and to showcases. The use of household extension cords ("network filters") to connect lighting equipment and household appliances is prohibited. For approval of the lighting equipment used on mobile stands and in shop windows, you need to contact the technical department of BuildExpo LLC.

CONTINUE THE FORM ON THE NEXT PAGE

T2.1: ELECTRICITY, WATER AND COMPRESSED AIR

Send this form to ITE Group Technical Service Department:

NOT LATER THAN

0

7

3, bldg. 2, Verkhnyaya Krasnoselskaya, Moscow

Service Service	Price, EUR	ОТҮ	Total, EUR
2. WATER			
2.1 Cold water supply *	1 140		
2.2 Hot water supply * (available only together with cold water connection)	515		
2.3 Single fill/removal into a container for 1 M ³	341		
2.4 Additional charge for water supply to the second floor of the stand	159		

^{*} In case more than one unit of technological equipment is connected to the water supply and/or sewage source, or water is poured/drained into several tanks, each such connection shall be ordered separately.

Water connection to the second floor of a 2-storey booth is subject to an additional charge for each connection (hot or cold water).

Outside the pavilion, water connection is not provided, only one-time pouring/draining of water into a container (pool, bathtub, etc.) is possible upon separate request.

Sanitary equipment with faulty shut-off valves and water drainage system is not connected.

Supply is by ½" hoses (internal diameter 12.5 mm), drainage by 32 mm hoses.

Sinks are not included but can be ordered on Form T4.3 (only for equipped stands).

We recommend ordering hot and cold-water connections to connect the sink to the equipped area, <u>as the sinks are not equipped with a boiler.</u>

3. COMPRESSED AIR

3.1 Compressed air connection, up to 30m3/hour (6kg/sq.sm)	1 043	
3.2 Compressed air connection, over 30m3/hour (6kg/sq.cm)	1 474	

Pipes have an inner diameter of 12,5 mm. If you need another diameter you need to bring your own adapter. Compressed air is not available on the second floor of Pavilion 2. If you have more than 1 item to be connected, please order the according number of connections.

⚠ Compressed air is connected on the last day of set-up. Compressor operating hours during the exhibition from 10:00 to 18:00 (on the last day of the exhibition until 16:00).

Total for Form T2.1:

T2.2: INTERNET, WI-FI, TV RENTAL

Send this form to ITE Group Technical Service Department:

NOT LATER THAN

○

 \bowtie

🖂 🛮 3, bldg. 2, Verkhnyaya Krasnoselskaya, Moscow

Service	Price, EUR	QTY	Total, EUR
1. INTERNET CONNECTION			
1.1 Internet connection, cable, 5 Mbit/sec.*	719		
1.2 Internet connection, cable, 20 Mbit/sec.*	1 704		
1.3 Internet connection, cable, 100 Mbit/sec.*	2 987		
1.4 Internet connection WI-FI 5 Mbit/sec.**	1 314		
1.5 Internet connection WI-FI 20 Mbit/sec.**	2 299		
1.6 Internet connection WI-FI 100 Mbit/sec.**	3 582		
1.7 Additional Wi-Fi hotspot ** (available only with internet connection, cable)	595		

^{*} Your computer must have network board 100 Mb/sec.

ATTENTION! In accordance with clause 26.1 of the Rules for the Provision of Data Communication Services (approved by the Russian Federation Government Resolution No. 32 dated January 23, 2006), the exhibitor is obliged to provide the Organizer with personal data of persons using user (terminal) communication equipment. ITE Group undertakes to process the provided data, observing its confidentiality and security in accordance with the current legislation. In case of failure to provide information, the telecom operator has the right to suspend the provision of services. The list must contain name, address, and ID attributes.

2. TV RENTAL

2.1 LED TV 42"	585	
2.2 LED TV 50"	741	
2.3 LED TV 55"	891	
2.4 LED TV 65"	1 617	
2.5 LED TV 84"	2 119	
2.6 Wall element for LED TV panel (laminated chipboard 98 cm. x 60 cm.)	118	

The TV rental price includes the cost of a wall mount or floor stand, as well as necessary accompanying cables such as HDMI, DVI-D or VGA (D-Sub). All TVs are equipped with USB 2.0 ports for USB media connection.

Ordering a wall element for LED TV panel is possible only for Standard Plus and Premium stands. If the participant uses his own TV, you also need his own metal bracket for self-mounting the TV to the LDPE panel with self-tapping screws. If you require a wall mount for an equipped stand, please order the LDF panel element for mounting the TV (code 239) using this form.

Please inform us what configuration you have chosen and what equipment you intend to connect to the TV.

Audio and video equipment is handed over to the exhibitor at the stand based on the Acceptance Certificate. If the exhibitor refuses to sign the Acceptance Certificate, the equipment will not be provided, and the order amount will not be refunded.

The equipment is installed on the stand on the last day of set-up ONLY in the presence of a responsible representative of the exhibitor. Please notify the ITE GROUP office at the exhibition when the equipment is ready for acceptance. The equipment will be installed usually within 2 hours of notification.

If the exhibitor does not arrive at the booth on the last day of installation, it may take longer to install the equipment on the first day of the show.

The exhibitor is financially liable for loss or damage to the rental equipment and must return the equipment to the exhibitor.

Total for Form T2.2:

^{*} Access to the Internet is provided through an Ethernet interface – RJ-45.

^{**} One Wi-Fi access point supports a maximum of 20 connected devices. If you need to connect more devices, you must order additional Wi-Fi access points. Each additional Wi-Fi access point allows you to connect 20 more devices.

^{**} When ordering Wi-Fi Internet connection or Wi-Fi access point, the cable is not brought to the stand (Wi-Fi access point is placed above the stand, under the ceiling of the pavilion).

T3: STAND DECORATING, GRAPHIC WORKS

Send this form to ITE Group Technical Service Department:

NOT LATER THAN

○□

3, bldg. 2, Verkhnyaya Krasnoselskaya, Moscow

Service Price, QTY Total, EUR EUR

1. FASCIA PANEL TEXT

The desired lettering on the fascia panel is indicated on the "STAND DESIGN" page of these forms

1.1 Fascia panel text		free of charge
1.2 Additional fascia panel text	103	

The price of standard plus stand includes text in one language.

Standard plus stands: grey text (Oracal 071), height of letters 100mm, font Arial.

Standard Premium: colour of text for Ferrara, Kremona – white, 010; for Verona, Ravenna, Ancona and Fabriano - your choice.

The color of fascia panel for Standard plus stands you may see on the page "Standard Shell Scheme PLUS" For **Standard Premium**, the colour of the fascia panel is presented in the design project of your stand

2. GRAPHIC WORKS

2.1 Logo on fascia panel, monochrome	102	
2.2 Logo on fascia panel, multiple colors	174	

If size of the logo exceeds 1m in length, then the size is rounded up to the nearest m. Cost is calculated accordingly.

2.3 Logo on wall panel, monochrome	138	
2.4 Logo on wall panel, multiple colors	276	
2.5 Color laminating with ORACAL film, per sq.m.	61	

Please select colour and the code of the film via https://www.orafol.com/ru/europe/produkty/oracal-641-economy-cal, and specify which items should be covered with full colour film.

ORACAL film is calculated with rounding up to 0.5 square meters.

2.6 Laminating with digital photo print, per sq.m.138

Exhibitors are not allowed to apply self-adhesive graphics to stand elements by themselves.

Technical requirements for graphic will be sent upon request.

Laminating is calculated with rounding up to 0.5 square meters.

2.7 Banner (producing and mounting), per sq.m.

183

The minimum area for ordering is 5 sq.m.

Technical requirements for graphic will be sent upon request.

Banner is calculated with rounding up to 0.5 square meters.

2.8 Application of Exhibitors own Graphics, per sqm

66

Laminating with your own graphic materials.

Please contact the manager of the ITE Group Technical Services Department to clarify the dimensions of the elements of the stand to be pasting, and date of your materials to be delivered by.

Exhibitors are not allowed to apply self-adhesive graphics to stand elements by themselves.

Total for Form T3:

T4.1: STAND CONSTRUCTION ELEMENTS

Send this form to ITE Group Technical Service Department:

NOT LATER THAN

○

__

🖂 3, bldg. 2, Verkhnyaya Krasnoselskaya, Moscow

Service Service	Code	Price, EUR	QTY	Total, EUR
1. Floor covering				
1.1 Carpet, per sqm		40		
1.2 Floor podium (without a carpet) height 10 cm. (per 1 sq.m.)	137	102		
2. WALL PANELS FOR STANDARD PLUS AND PREMI	UM STANDS			
2.1 Wall panel, white 100 x 250 cm.	220	153		
2.2 Wall panel, white 50 x 250 cm.	221	112		
2.3 Wall panel, white diagonal ~ 67 x 250 cm.	224	153		
2.4 Wall panel, white curved R=100 cm.	222	212		
2.5 Wall panel, white curved R=50 cm.	223	158		
2.6 Wall panel, white (Plexiglas h=126 cm.) 100 x 250 cm	401	227		
2.7 Wall panel, white (Plexiglas h=126 cm.) 50 x 250 cm	402	203		
2.8 Wall panel, white 100 x 50 cm.		108		
2.9 Wall panel, white 100 x 100 cm.		134		
2.9.1. Reinforced wall panel, white 100 x 250 cm.	228	244		
WALL PANELS FOR PREMIUM FERRARA				
2.10 Wall panel, white 100 x 250 cm.	220m	222		
2.11 Wall panel, white 50 x 250 cm.	221m	159		
2.12 Wall panel, white (Plexiglas h=126 cm.) 100 x 250 cm	401m	234		
3. OTHER ITEMS				
3.1 Venetian Blinds	404	102		
3.2 Ceiling lattice with ceiling panel, gridded 100 x 100 cm	260	118		
3.3 Ceiling lattice, 100x100 cm	250	66		
4. DOORS AND CURTAIN FOR STANDARD PLUS AND	PREMIUM S	TANDS		
4.1 Curtain , 100 x 250 cm.	242	198		
4.2 Folding door, lockable 100 x 250 cm.	240b	330		
4.3 Hinged door, lockable 100 x 250 cm.	241	421		
DOORS AND CURTAIN PANELS FOR PREMIUM FERI	RARA			
4.4 Curtain for a PREMIUM stand, 100x250 cm	242m	242		
4.5 Folding door for a PREMIUM stand, 100x250 cm	240m	417		
4.6 Hinged door for a PREMIUM stand, 100x250 cm	241m	499		
		Total for Forr	n T4.1:	

T4.2: FURNITURE AND EQUIPMENT

Send this form to ITE Group Technical Service Department:

NOT LATER THAN

 \odot

 \bowtie 3, bldg. 2, Verkhnyaya Krasnoselskaya, Moscow

Service	Code	Price, EUR	QTY	Total, EUR
1. TABLES				
1.1 Table , square 80 x 80 cm	310	121		
1.2 Table, rectangular 80 x 120 cm	315	137		
1.3 Table, round, diameter 80 cm	314	137		
1.4 Table replacement from 310 to 314		16		
1.5 Bar table, diameter 60 cm., height 120 cm.	316 a	140		
1.6. Table, round, glass, diameter 80 cm.	314a	141		
2. CHAIRS				
2.1 Chair	300	66		
2.2 Conference chair, soft	303	81		
2.3 Chair, white	300c	92		
2.3 Bar stool, black	306	100		
3. INFORMATION AND BAR COUNTERS				
3.1 Bar counter 50 x 100 x 110 cm.	318	306		
3.2 Bar counter 50 x 50 x 110 cm.	318a	164		
3.3 Bar counter, curved 50×50x110 см, R=500	318r	195		
3.4 Bar counter, curved R=100 cm	709	460		
3.5 Info counter 50 x 100 x 110 cm	319	306		
4. CUPBOARDS, RACKS, SHELVES				
4.1 Cupboard , short 50 x 100 x 80 cm	320	234		
4.2 Cupboard , tall 50 x 100 x 110 cm	321	306		
4.3 Cupboard, tall 50 x 100 x 110 cm. (with open top shelve)	317	269		
4.4 5 shelf 's unit 30 x 104 x 207 cm.	340	192		
4.5 5 shelf's unit 50 x 100 x 235 cm. (wall's in-built)	701	287		
4.6 Straight shelf on wall ~ 30 x 100 cm (specify height)	380	53		
4.7 Sloping shelf (for literature) ~ 30 x 100 cm (specify height)	381	73		
4.8 Literature holder, standing	324	85		
4.9 Wall grid, 1500×800 cm., cell 0.5×0.5 cm., without hooks	375	156		

ATTENTION!

- 1. Please do not re-order equipment that is already included in your stand.
- 2. All items are provided on a rental basis.
- 3. Door keys and display locks can be obtained by paying a deposit.4. Ordering equipment during the installation period is subject to a 100% surcharge

CONTINUE THE FORM ON THE NEXT PAGE

T4.2: FURNITURE AND EQUIPMENT

Send this form to ITE Group Technical Service Department:

NOT LATER THAN

 \odot

 \bowtie

3, bldg. 2, Verkhnyaya Krasnoselskaya, Moscow

Service Service	Code	Price, EUR	QTY	Total, EUR
5. SHOWCASES				
5.1 Showcase, short , height 110 cm, 50 x 100 cm.	394	366		
5.2 Showcase , short , height 110 cm, 50 x 50 cm.	394a	266		
5.3 Showcase, curved, height 110 cm, R=50 cm.	394ar	342		
5.4 Showcase, curved, height 110 cm, R=100 cm.	394r	407		
5.5 Showcase, medium, height 200 cm, 50 x 100 cm	396	532		
5.6 Showcase, tall, height 250 cm, 50 x 50 cm (with lighting)	398 a	366		
5.7 Showcase, tall , height 250 cm, 50 x 100 cm (with lighting and doors)	398	579		
5.8 Additional glass shelf (for showcases)	111a	40		
5.9 Showcase curved, height 250 cm, R=100 cm	399	766		
5.10 Showcase tall, curved, height 250 cm, R=50 cм	398ar	481		
6. PODIUMS				
6.1 Podium, small, height 80 cm, 50 x 100 cm	382	192		
6.2 Podium, small, height 80 cm, 50 x 50 cm	382a	141		
6.3 Podium, small, height 50 cm, 50 x 100 cm	383	164		
6.4 Podium, small, height 50 cm, 50 x 50 cm	383a	123		
6.5 Podium, large , height 80 cm, 100 x 100 cm	384	244		
6.6 Podium, large , height 50 cm, 100 x 100 cm	385	212		
7. OTHER FURNITURE				
7.1 Clothes rack, hanging	331	57		
7.2 Clothes rack, standing	332	121		
7.3 Wall Mirror	330	76		
8. KITCHEN EQUIPMENT				
8.1 Refrigerator, 200L (incl. 24 hr. plug socket)	350	347		
8.2 Refrigerator, 280L (incl. 24 hr. plug socket)	354	532		
8.3 Sink, 55 x 90 x 85 cm (order cold and hot water connection on Form T2.1)	600	479		
8.3 Coffee Percolator	370	112		
8.4 Cooler with hot and cold water (500W)*	338	320		
8.5 Water bottle (19L)**	338a	81		

^{*} One water bottle is included in the price for renting a cooler. ** Water bottles cannot be ordered without renting a cooler.

Exhibitor must leave a deposit upon receiving cooler or Coffee Percolator. If equipment will be missing or broken after the show deposit will be not returned.

Total for Form T4.2:

T4.3: ELECTRICAL EQUIPMENT AND LIGHTING DEVICES

Send this form to ITE Group Technical Service Department:

NOT LATER THAN

 \odot

3, bldg. 2, Verkhnyaya Krasnoselskaya, Moscow

Service	Code	Price, EUR	ОТҮ	Total, EUR
1. PLUG SOCKETS				
1.1 Plug socket additional, tee 220 V, 1kW	505a	93		
1.2 Plug Socket, High-current, tee 220 V up to 2.5 kW	505b	153		
1.3 Plug socket 220 V, high current 32A, up to 5 kW	504c	156		
1.4 Plug Socket, High-current 380 V up to 10 kW	506a	192		
1.5 Plug Socket, High-current 380 V up to 20 kW	506b	376		
1.6 Plug socket, 24-hour, tee 220 V, 1 kW	509a	124		
2. LIGHTING EQUIPMENT				
2.1 Spotlight, single 75 W (or LED analog)	510	76		
2.1 Spotlight, single 75 W (or LED analog) 2.2 Metallo-Halogen Spotlight, 70W	510 511	76 159		
2.2 Metallo-Halogen Spotlight, 70W	511	159		
2.2 Metallo-Halogen Spotlight, 70W 2.3 Metallo-Halogen Projector 150 W	511 514	159 222		
2.2 Metallo-Halogen Spotlight, 70W 2.3 Metallo-Halogen Projector 150 W 2.4 Halogen Light 75 W	511 514 515	159 222 143		

- 1. If you order High-current plug socket please be sure your equipment have correct plugs.
 2. Please do not order equipment already included in your package.
 3. All items are available on a rental basis only.
 4. Orders on-site are subject to a 100% surcharge!

Total for Form T4.3:

PHOTOS OF FURNITURE AND EQUIPMENT



STAND SKETCH

We ask that exhibitors who have ordered an equipped space sketch their stand on this page, on the basis of the plan you have received of your stand, specifying the positions of all the stand elements – walls, furniture, plug sockets, lights etc. (including those order separately).

FASCIA PAI	NEL TEXT:								
Text color:		NEL TEXT							
ADDITIONA	L FASCIA PA	NEL IEXI:							
Text color:									
				i	L	<u> </u>	L	i	i

ORDER FORM FOR TECHNICAL SERVICES

Send this form to ITE Group Technical Service Department:

FORM T

NOT LATER THAN

②	snoselskaya, Moscow
Exhibitor / Payer	Contact Person
Phone	Email
Be noted!	
(1) Order from forms T3 and T4 are accepted till . (2) Order can be accepted only for forms T1 and T2 (if service is still available).	

additional service order can be made only during set-up (if service is still available and with 100% surcharge for late order).

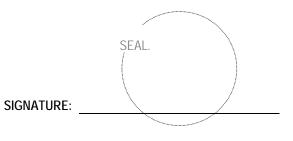
Form ID	Form name	Total
	Standard plus Shell Scheme	
	Premium Shell Scheme Verona	
	Premium Shell Scheme Ferrara	
	Premium Shell Scheme Ravenna	
	Premium Shell Scheme Kremona	
	Premium Shell Scheme Ancona	
	Premium Shell Scheme Fabriano	
	Premium Shell Scheme Livorno	
T1	Temporary staff, Stand Cleaning, Car Parking-Passes	
T2.1	Electricity, Water, Compressed Air	
T2.2	Internet, Wi-Fi, TV rental	
T 3	Stand decorating, graphic works (1)	
T4.1	Stand construction elements (1)	
T4.2	Furniture and stand equipment (1)	
T4.3	Electrical equipment and lighting devices (1)	
	Late Order Surcharge	
	Order made to (20%)	
	Order made to (50%) 2	
	Order made to (100%) (2.3)	

Total before V.A.T.:	
V.A.T . %:	
TOTAL incl. V.A.T.	

Notice:

(3) After

- This form is a summarized order of all additional services that you choose from this Manual. FORM T is the basis for invoice.
- Payment should be done in 14 days upon raise of invoice (except orders made after should be paid in 3 days.
- Your sign on this form and sending it to ITE GROUP Technical Service Department means that orders will be fully paid by Exhibitor.
- 4. Order can't be cancelled in unilaterally way.
- Any changes in previous order attract cancellation of the whole order and any new order can be done
 only with prices valid on the date of order.
- Exhibitor read all the terms of participation in exhibition written in this manual carefully and agrees with them
- 7. All bank transfer fees shall be payable by the Exhibitor.



DATE: